

# WEEKLY SHIPPING MARKET REPORT WEEK 40

#### Week 40 (30th Sep to 7th Oct 2022)

## Bulkers

Neda Maritime have sold their Kamsarmax **"Alexandra**" 82/2006 Tsuneishi, Japan (SS 12/2025, DD 01/2024, BWTS fitted) to Turkish buyers for **low-mid USD 16 mill**. For comparison, the sister vessel "Pedhoulas Trader" 82/2006 Tsuneishi, Japan (SS 05/2026, DD 09/2023, BWTS fitted) was sold a week ago at USD 15,85 mill basis delivery December 2022.

Chinese buyers have acquired the Panamax sister vessels "**Agri Kinsale**" & "**Agri Queen**" 77/2009 Oshima, Japan (SS/DD 09/2024 & SS/DD 10/2024 respectively, BWTS fitted) for **USD 16 mill each**. Note that the two-years-older "Coral Emerald" 75/2007 Sanoyas, Japan (SS 01/2026, DD 10/2023) was sold in September at USD 14,5 mill.

On the Supramax sector, GENCO sold their "Genco Bourgogne" 58/2010 Yangzhou, China (SS 01/2025, DD 05/2023, BWTS fitted) to Bangladeshi buyers for mid-high USD 15 mill. For reference, the one-year-older Taurus Honor" 56/2009 Jiangsu, China (SS 11/2024, DD 08/2025, BWTS fitted) was sold a week ago at USD 14,8 mill. Furthermore, German owners committed their "Cas Avanca" 55/2009 Hyundai-Vinashin, Vietnam (SS/DD 10/2024) for USD 14,3 mill. Remind you that a month ago, the one-year-younger sister vessel "Clarke Quay" 55/2010 Hyundai-Vinashin, Vietnam (SS 11/2025, DD 12/2023, BWTS fitted) was sold at USD 17,1 mill.

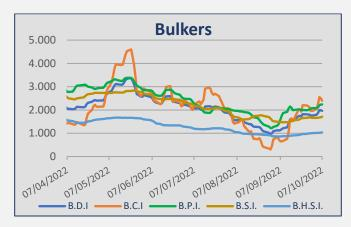
Japanese owners have committed their OHBS Handysize "Lodestar Pacific" 33/2015 Shin Kochi, Japan (SS 03/2025, DD 06/2023, BWTS fitted) to Greek buyers Evalend Shipping for high USD 19 mill, while the two-years-older "Dream Ocean" 33/2013 Shin Kurushima, Japan (SS 08/2025, DD 06/2023, BWTS fitted) was sold a week ago at USD 17,65 mill. Moreover, Korean owners sold the "Promise 2" 32/2010 Samho, Korea (SS 09/2025, DD 09/2023) to undisclosed buyers for USD 13,8 mill. Note that a couple of weeks ago, the "Ortolan Alpha Strait" 34/2010 Seko, Korea (SS 08/2025, DD 05/2023) was sold at USD 15 mill.

### Tankers

Phoenix Energy Navigation have sold their Aframax "**Phoenix Beacon**" 105/2011 Hyundai, Korea (SS 09/2026, DD 08/2024, BWTS fitted) to Greek buyers Performance Shipping for **USD 35 mill** basis delivery December 2022. Remind you that the Japanese built "Baroness" 105/2011 Sumitomo, Japan (SS 01/2026, DD 10/2023, BWTS fitted) was sold in August at USD 34,5 mill.

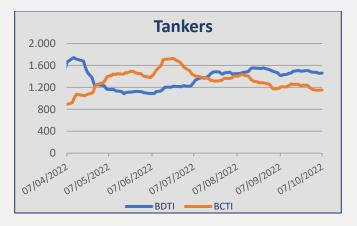
The MR2 "Jo Ask" 47/2007 Hyundai Mipo, Korea (SS 11/2026, DD 10/2024, BWTS fitted) of Nyhill Shipping was sold to Middle Eastern buyers for USD 20,5 mill. In addition, the one-year-younger "Energy Progress" & "Energy Puma" 46/2008 Sungdong, Korea (SS/DD 07/2023 & SS/DD 11/2023 respectively) were sold to Middle Eastern buyers also at USD 20 mill each.

## **Baltic Indices**



INDEX	7-Oct	30-Sep	± (%)
BDI	1.961	1.760	11,42%
BCI	2.396	1.955	22,56%
BPI	2.235	2.082	7,35%
BSI	1.706	1.663	2,59%
BHSI	1.033	1.009	2,38%

Daily T/C Avg	7-Oct	30-Sep	± (\$)
Capesize	\$ 19.874	\$ 16.214	3.660
Kamsarmax	\$ 20.116	\$ 18.742	1.374
Supramax 58	\$ 18.763	\$ 18.292	471
Handysize 38	\$ 18.588	\$ 18.159	429



INDEX	7-Oct	30-Sep	± (%)
BDTI	1.461	1.477	-1,08%
BCTI	1.150	1.162	-1,03%



# DRY BULK COMMENTARY

#### Week 40 (30th Sep to 7th Oct 2022)

### Capesize

**Week 40** saw iron ore rates on the West Australia / China route continued at the level of low usd 9,00's fio range. Transatlantic round voyage trips were reported at the level of usd 28,000 pd. Trips from South East Asia via ECSA-West Africa into China were fixed around usd 24,250 pd. No period activity to report here.

### Kamsarmax / Panamax

North Pacific rounds ranged at the usd 18,000/20,000 pd. A number of Indonesian and Australian trips into China were fixed around usd 15,000/17,000 pd. A number of Indonesian Australian trips into India were reported at the level of usd 15,000/16,000 pd. Indian trips via East Coast South America into China were fixed around usd 23,000/24,000 pd. South African trips into China were reported at the level of usd 23,000/14,000 pd. South African trips via North Coast South America were reported at the level of usd 22,000 pd. Inter-Continental trips via North Coast South America were reported at the level of usd 31,000/32,000 pd. On the period front, Kamsarmax was reported fixed at the level of usd 18,500 pd for 4/6 months employment basis delivery China. Also, a Kamsarmax was fixed on a period at the usd 17,750 pd basis delivery Japan for 8/10 months employment.

### Ultramax / Supramax

A number of trips from China into India were fixed around usd 16,000/18,000 pd. A number of Indonesian trips into China were reported at the level of usd 15,000/17,000 pd. US Gulf trips via Neo Panama into China were fixed around usd 19,600 pd plus ballast bonus at the usd 960K. US East Coast trips into West Coast India were reported at the level of usd 24,000 pd. No period activity to report here.

### Handymax / Handysize

A generally quiet week for this segment. A number of trips from China into South East Asia were reported at the level of usd 13,000/14,000 pd. South East Asian trips via Australia into China were fixed around usd 15,000 pd. No period activity to report here.











# **REPORTED SALES**

				B	ulk Ca	rriers				
Туре	Name	Dwt	YoB	Yard	SS	M/E	Gear	Price	Buyer	Comments
Capesize	Shinyo Guardian	177.216	2005	Namura & Sasebo, Japan	11/2024	MAN- B&W	-	\$ 17,25m	Turkish (Beks)	Rumored, BWTS fitted
Capesize	Lila Nantong	171.009	2003	Sasebo, Japan	03/2023	B&W	-	\$ 16m	Undisclosed	
Post Panamax	D Skalkeas	93.281	2011	Jiangsu, China	05/2026	MAN- B&W	-	\$ 20m	Undisclosed	BWTS fitted
Kamsarmax	Alexandra	82.329	2006	Tsuneishi, Japan	12/2025	MAN- B&W	-	Low-Mid \$ 16m	Turkish	BWTS fitted
Panamax	Agri Kinsale	77.171	2009	Oshima, Japan	09/2024	MAN- B&W	-	\$ 16m	Chinese	BWTS fitted
Panamax	Agri Queen	77.171	2009	Oshima, Japan	10/2024	MAN- B&W	-	\$ 16m	Chinese	BWTS fitted
Supramax	Genco Bourgogne	58.020	2010	Yangzhou, China	01/2025	MAN- B&W	4x35T	Mid-High \$ 15m	Bangladeshi	BWTS fitted
Supramax	Cas Avanca	55.561	2009	Hyundai- Vinashin, Vietnam	10/2024	MAN- B&W	4x30T	\$ 14,3m	Undisclosed	
Handysize	Lodestar Pacific	33.393	2015	Shin Kochi, Japan	03/2025	Mitsubishi	4x30T	High \$ 19m	Greek (Evalend Shipping)	OHBS, BWTS fitted
Handysize	Promise 2	32.401	2010	Samho, Korea	09/2025	MAN- B&W	4x30T	\$ 13,8m	Undisclosed	
Handysize	Anacapa Light	32.131	2005	Saiki, Japan	07/2025	Mitsubishi	4x30T	\$ 12,4m	Turkish	OHBS, BWTS fitted

				Tai	nkers				
Туре	Name	Dwt	YoB	Yard	SS	M/E	Price	Buyer	Comments
VLCC	Princess Mary	306.206	2004	Mitsubishi, Japan	01/2027	Mitsubishi	Excess \$ 48m	Undisclosed	BWTS fitted
VLCC	Pride	299.986	1998	Hitachi, Japan	04/2023	B&W	\$ 24,5m	Undisclosed	
Suezmax	Nordic Cosmos	159.999	2003	Samsung, Korea	01/2023	B&W	\$ 21m	Undisclosed	Dely Q4 2022
Suezmax	Cap Guillaume	158.889	2006	Samsung, Korea	09/2026	MAN- B&W	\$ 35m	Undisclosed	BWTS fitted, Scrubber fitted, Ice Class 1C
LR2	Sea Legend	112.511	2008	Hyundai, Korea	12/2023	MAN- B&W	Undisclosed	Undisclosed	
Aframax	Seagrace	105.941	2004	Hyundai, Korea	07/2024	B&W	\$ 23,5m	Chinese	
Aframax	Phoenix Beacon	105.525	2011	Hyundai, Korea	09/2026	MAN- B&W	\$ 35m	Greek (Performance Shipping)	BWTS fitted, Dely Dec'22



# **REPORTED SALES**

### Week 40 (30<sup>th</sup> Sep to 7<sup>th</sup> Oct 2022)

				Tankers (	(contii	nued)			
Туре	Name	Dwt	YoB	Yard	SS	M/E	Price	Buyer	Comments
LR1	Karadeniz Powership Anatolia	72.515	2004	Samsung, Korea	07/2024	MAN- B&W	Undisclosed	Turkish	
MR	High Mars	51.543	2008	Stx, Korea	03/2023	MAN- B&W	\$ 20,5m	Undisclosed	
MR	Northern Ocean	50.922	2005	Stx, Korea	05/2025	MAN- B&W	High \$ 19m	Undisclosed	BWTS fitted, Ice Class 1A
MR	Jo Ask	47.128	2007	Hyundai Mipo, Korea	11/2026	MAN- B&W	\$ 20,5m	Middle Eastern	BWTS fitted
MR	Endo Breeze	46.764	2003	Brodotrogir, Croatia	10/2023	МаК	\$ 14m	Undisclosed	BWTS fitted
MR	Energy Progress	46.606	2008	Sungdong, Korea	07/2023	MAN- B&W	\$ 20m	Middle Eastern	
MR	Energy Puma	46.549	2008	Sungdong, Korea	11/2023	MAN- B&W	\$ 20m		
MR	Aurora Express	45.770	2002	Minami-Nippon, Japan	11/2022	MAN- B&W	\$ 10m	Undisclosed	
MR	Dee4 Fig	44.995	2011	Onomichi, Japan	06/2026	MAN- B&W	\$ 26,5m	Greek (United Overseas Group)	BWTS fitted
MR	Baltic Advance	37.332	2006	Hyundai Mipo, Korea	02/2026	B&W	\$ 16,5m	Undisclosed	Ice Class 1B
MR	Synergy	34.820	2020	Fujian, China	01/2025	WinGD	\$ 31m	Undisclosed	
Chemical/Oil Products	Battersea Park	19.949	2002	Usuki, Japan	05/2027	MAN- B&W	\$ 10,5m	Undisclosed	St St, BWTS fitted
Chemical/Oil Products	Leon Herc	17.568	2008	Samho, Korea	11/2023	MAN- B&W	\$ 9m	Greek	
Chemical/Oil Products	Hanyu Freesia	13.102	2006	21 <sup>st</sup> Century, Korea	07/2026	MAN- B&W	\$ 7,1m	Undisclosed	BWTS fitted



# DEMOLITION

- Turkey

	Country	Price \$/ldt	Bulkers Tankers   720 720
, ,	India	565	
Bulkers	Bangladesh	595	₹ 540 540
Bul	Pakistan	570	480 07112012022 0710212022 0710712022 0710712022 0710712022 0710212022 0710212022 0710212022 0710912022 0710912022
			India Bangladesh Pakistan India Bangladesh Pakistan
	Turkey	250	Bulkers Tankers
	Turkey India	250 575	Bulkers 480 420 420 420 420 420 420 420 42
kers			480    480      420    420      360    360
Tankers	India	575	480 420 360 <b>±</b>

## **Indicative Demolition Prices**

П

	Demolition Sales										
Туре	Vessel	Dwt	YoB	Ldt	Price \$/ldt	Country	Comments				
Bulker	Samc Integrity	175.775	2002	24.181	579	Undisclosed	"As Is" Singapore				
Bulker	Shun Fu	70.424	1990	10.672	615	Bangladesh					
Container	Mathu Bhum	15.152	1990	5.103	620	Undisclosed					

- Turkey



# NEWBUILDING

	Tankers										
Units	Dwt	Yard	Delivery	Price	Owner	Comments					
1	115.000	Sumitomo, Japan	2024	Undisclosed	Greek (Alberta Shipmanagement)	Scrubber fitted					

	Containers										
Units	Teu	Yard	Delivery	Price	Owner	Comments					
6	17.000	Hyundai, Korea	2025	\$ 190m	Danish (AP Moller-Maersk)	Methanol fuelled					

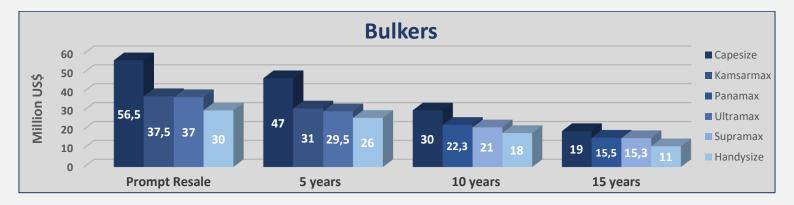
	Gas										
Units	Cbm	Yard	Delivery	Price	Owner	Comments					
2	174.000	Samsung, Korea	2026	Undisclosed	Malaysian (MISC)						

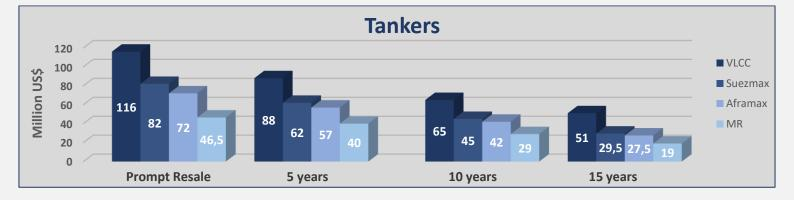


# **INDICATIVE PRICES**

### Week 40 (30<sup>th</sup> Sep to 7<sup>th</sup> Oct 2022)

		Bu	lkers			Tankers					
Size		Age	Week 40	Week 39	± %	Size	Size		Week 40	Week 39	± %
Capesize	180k	Resale	56,5	56,5	0,00%	VLCC	310k	Resale	116	116	0,00%
Capesize	180k	5 years	47	47	0,00%	VLCC	310k	5 years	88	88	0,00%
Capesize	180k	10 years	30	30	0,00%	VLCC	300k	10 years	65	64	1,56%
Capesize	170k	15 years	19	18,3	3,83%	VLCC	300k	15 years	51	47	8,51%
Kamsarma	<b>x</b> 82k	Resale	37,5	37	1,35%	Suezmax	160k	Resale	82	82	0,00%
Kamsarma	<b>x</b> 82k	5 years	31	31	0,00%	Suezmax	160k	5 years	62	62	0,00%
Panamax	76k	10 years	22,3	22,3	0,00%	Suezmax	150k	10 years	45	45	0,00%
Panamax	74k	15 years	15,5	15,5	0,00%	Suezmax	150k	15 years	29,5	29,5	0,00%
Ultramax	63k	Resale	37	36,5	1,37%	Aframax	110k	Resale	72	72	0,00%
Ultramax	61k	5 years	29,5	29	1,72%	Aframax	110k	5 years	57	57	0,00%
Supramax	56k	10 years	21	21	0,00%	Aframax	105k	10 years	42	42	0,00%
Supramax	52k	15 years	15,3	15,3	0,00%	Aframax	105k	15 years	27,5	27,5	0,00%
Handysize	38k	Resale	30	30	0,00%	MR	52k	Resale	46,5	46,5	0,00%
Handysize	37k	5 years	26	26	0,00%	MR	51k	5 years	40	40	0,00%
Handysize	32k	10 years	18	18	0,00%	MR	47k	10 years	29	29	0,00%
Handysize	28k	15 years	11	11	0,00%	MR	45k	15 years	19	19	0,00%





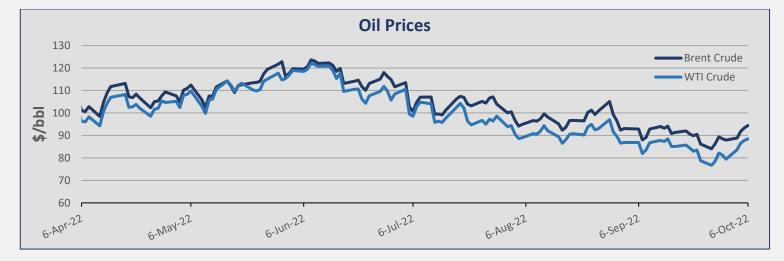


# **KEY INDICATORS**

Currencies			
Currency	6-Oct	29-Sep	± (%)
EUR / USD	0,9794	0,9708	0,89%
USD / JPY	145,10	144,40	0,48%
USD / KRW	1.407,37	1.421,95	-1,03%
NOK / USD	0,0934	0,0935	-0,11%



Commodities			
Commodity	6-Oct	29-Sep	± (%)
Brent Crude (BZ)	94,42	88,49	6,70%
WTI Crude Oil (WTI)	88,45	81,23	8,89%
Natural Gas (NG)	6,97	6,87	1,46%
Gold (GC)	1.720,90	1.668,60	3,13%
Copper (HG)	3,45	3,42	0,88%
Wheat (W)	879,00	896,25	-1,92%





# SHIPPING INDICATIVE SHARE VALUE

### Week 40 (30<sup>th</sup> Sep to 7<sup>th</sup> Oct 2022)

Stock Prices – Shipping Companies				
Company	Stock Exchange	6-Oct	29-Sep	± (%)
Diana Shipping Inc (DSX)	NYSE	4,05	3,61	12,19%
Euroseas Ltd (ESEA)	NASDAQ	20,96	20,26	3,46%
Eagle Bulk Shipping Inc (EGLE)	NASDAQ	48,46	41,21	17,59%
Navios Maritime Holdings Inc (NM)	NYSE	2,02	1,95	3,59%
Navios Maritime Partners LP (NMM)	NYSE	25,00	24,31	2,84%
Star Bulk Carriers Corp (SBLK)	NASDAQ	19,43	17,17	13,16%
Seanergy Maritime Holdings Corp (SHIP)	NASDAQ	0,51	0,47	8,51%
Safe Bulkers Inc (SB)	NYSE	2,63	2,42	8,68%
Golden Ocean Group Ltd (GOGL)	NASDAQ	8,43	7,37	14,38%

Stock Prices - Wet				
Company	Stock Exchange	6-Oct	29-Sep	± (%)
Capital Product Partners LP (CPLP)	NASDAQ	13,66	13,49	1,26%
TOP Ships Inc (TOPS)	NASDAQ	6,40	3,11	105,79%
Tsakos Energy Navigation Ltd (TNP)	NYSE	15,65	15,32	2,15%

Stock Prices - Other				
Company	Stock Exchange	6-Oct	29-Sep	± (%)
Danaos Corp (DAC)	NYSE	57,47	54,63	5,20%
StealthGas Inc (GASS)	NASDAQ	2,77	2,50	10,80%
Rio Tinto PLC (RIO)	NYSE	57,17	55,18	3,61%
Vale SA (VALE)	NYSE	14,51	12,66	14,61%
Archer-Daniels-Midland Co (ADM)	NYSE	85,75	80,61	6,38%
BHP Group Ltd (BHP)	NYSE	51,57	50,42	2,28%



## **CONTACT DETAILS**

## **ADVANCED SHIPPING & TRADING S.A.**

Vouliagmenis Avenue 168, 1<sup>st</sup> Floor, Glyfada 16674, Greece Tel: +30 210 30 03 000 Fax: +30 210 30 01 305

### Sale & Purchase Department:

Cpt. Fountoglou Michalis	Mob: +30 6947 70 07 18
Thermos Stavros	Mob: +30 6944 24 20 20
Papoutsis George	Mob: +30 6951 00 51 65
Chrousalas Thanasis	Mob: +30 6955 47 77 73
Landrakis Stelios	Mob: +30 6955 47 77 74
Bilias Tasos	Mob: +30 6955 47 77 71
Kontaratos Alkis	Mob: +30 6949 19 11 79
Markoutsa Nela	Mob: +30 6959 99 85 10

E-mail: snp@advanced-ship.gr E-mail: chartering@advanced-ship.gr E-mail: finance@advanced-ship.gr E-mail: research@advanced-ship.gr

## Dry Cargo Chartering Department:

Pittas Jordan	Mob: +30 6944 05 27 46
Filippis Dimitris	Mob: +30 6949 19 58 96
Veronikis Spyros	Mob: +30 6946 28 07 21
Paraskevopoulou Mina	Mob: +30 6949 37 47 06
Saratzi Evi	Mob: +30 6952 35 06 46
Dienis Angelos	Mob: +30 6951 82 94 48
Karvounis Stelios	Mob: +30 6949 11 49 73

## Chief Executive Consultant:

Cpt. Galonis Dimitrios Mob: +30 6945 55 36 81

### **Operations Department:**

Katsouli Fotini

Mob: +30 6942 54 23 57

## **Research Department:**

Avdikos Alexandros	Mob: +30 6979 49 91 78
Liadi Ioanna	Mob: +30 6946 75 59 10
Liadi Artemis	Mob: +30 6956 58 41 49



Legal Disclaimer

The information contained herein has been obtained by various sources. Although every effort has been made to ensure that this information is accurate, complete and up-to-date, *Advanced Shipping & Trading S.A.* does not accept any responsibility whatsoever for any loss or damage occasioned or claimed, upon reliance on the information, opinions and analysis contained in this report.

Research compiled by: Advanced Shipping & Trading S.A. Market Research on behalf of the Sale & Purchase, Dry Cargo Chartering and Tanker Chartering Departments. For any questions, please contact: research@advanced-ship.gr

WEEKLY SHIPPING MARKET REPORT - pg. 10