

WEEKLY SHIPPING MARKET REPORT WEEK 43

Week 43 (18th Oct to 25th Oct 2019)

Bulkers

Plenty of sales to report this week, starting with Larus who sold their Mini Cape "Niki" 102/2006 2 Mai, Romania (SS 06/2020 & DD 05/2020) to UAE buyers at a price of USD 11 mill.

Murakami Sekiyu have sold their BWTS fitted Ultramax "Shiny Halo" 61/2011 Shin Kasado, Japan (SS/DD 01/2021) to Greek buyers at USD 16,7 mill. Last similar sale of such vessel was back in August when the one-year-younger M/V "Navios Oriana" 61/2012 Iwagi, Japan was sold for levels USD 17,1 mill.

Supramax "Suprastar" 57/2011 Qingshan, China (SS/DD 11/2020) owned by Unishipping is going to Chinese hands at a price of USD 10,4 mill while two weeks ago M/V "Anogyra" 57/2011 Jiangdong, China was sold for USD 10,2 mill. Moreover, Greek buyers New Vision have bought MK Centennial's M/V "Centenario Blu" 56/2011 Mitsui Tamano, Japan (SS/DD 11/2020) for USD 13,8 mill. Finally for the Supramax sector, Star Bulk Carriers are selling M/V "Star Epsilon" 52/2001 Tsuneishi, Japan (DD 05/2020) to Middle Eastern buyers for USD 6,4 mill whilst last week we saw the sale of the one-year-younger M/V "Grasshopper" 53/2002 Imabari Marugame, Japan at USD 6,4 mill with DD due.

Following last week's sale of M/V "Genco Champion" 28/2006 Shimanami Zosen, Japan at USD 6,6 mill, Pioneer Marine sold their Handysize "Fortune Bay" 29/2006 Shin Kochi, Japan (SS/DD 02/2021) for the exact same price while the three-years-younger BWTS fitted "Danship Bulker" 28/2009 I-S, Japan (DD 03/2022) was sold for a price of USD 7,8 mill basis SS/DD passed on 03/2019.

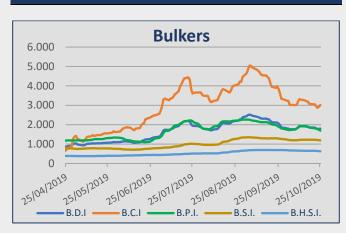
Tankers

Greek buyers NGM will be the new owners of VLCC sister vessels "Energy R" & "Power D" 319/2003 Hyundai Samho, Korea (DD 11/2020 & 12/2020 respectively) which were committed at USD low 30's million each. Remind you that last week we saw the enbloc sale of sister vessels "Ridgebury Utah" & "Ridgebury Utik" 299/2001 Daewoo, Korea along with the Japanese built "Ridgebury Artois" 298/2001 Hitachi Zosen at USD 32,5 mill each despite being two years older.

Kyklades Maritime's Suezmax newbuildings "Hyundai Samho 8045" & "Hyundai Samho 8046" 158/2020 have been sold to Greek buyers Okeanis Eco Tankers at a price of USD 64,5 mill each with delivery on September 2020.

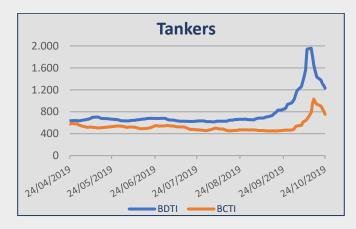
Fulton Maritime have sold their MR sister vessels "Regent" & "Lincoln" 51/2004 Stx, Korea to Greek buyers MTM Management for USD 22 mill enbloc (Regent has SS/DD freshly passed while Lincoln has SS/DD due 11/2019). Last similar sale was last month when the two-years-younger "C Valentine" 51/2006 Stx, Korea was sold for USD 12,8 mill. In addition, Transpetrol's sister vessels M/T "Reliance II" & "Advance II" 46/2006 (SS/DD 05/2021 & 06/2021 accordingly) have been sold for USD 14 mill each with last done last week's sales of the two-years-younger "Energy Puma" & "Energy Progress" 47/2008 Sungdong, Korea at USD 17 mill each.

Baltic Indices



INDEX	25-Oct	18-Oct	± (%)	
BDI	1.801	1.855	-2,91%	
BCI	3.009	3.064	-1,80%	
BPI	1.695	1.840	-7,88%	
BSI	1.187	1.222	-2,86%	
BHSI	631	651	-3,07%	

Daily T/C Avg	25-Oct	18-Oct	± (%)
Capesize	\$ 24.945	\$ 25.117	-0,68%
Kamsarmax	\$ 14.497	\$ 15.726	-7,82%
Panamax	\$ 13.596	\$ 14.751	-7,83%
Supramax	\$ 13.178	\$ 13.595	-3,07%
Handysize 38	\$ 11.645	\$ 12.593	-7,53%
Handysize 28	\$ 9.146	\$ 9.415	-2,86%



INDEX	24-Oct	17-Oct	± (%)
BDTI	1.227	1.532	-19,91%
BCTI	754	972	-22,43%

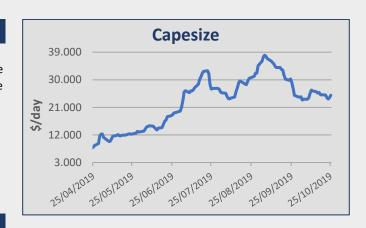


DRY BULK COMMENTARY

Week 43 (18th Oct to 25th Oct 2019)

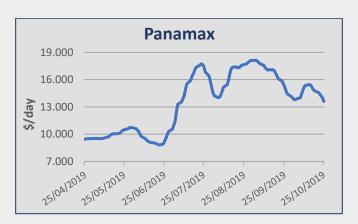
Capesize

Week 43 found iron ore freight rates on the West Australia / China route at the level of high usd 8,00's fio. A number of round trips on the same route were reported around usd 26,000 pd levels. No period activity to report here.



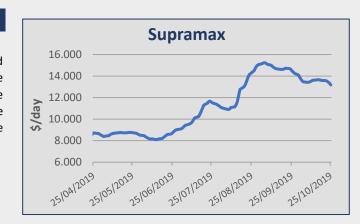
Kamsarmax / Panamax

A number of Indonesian trips into China were reported at around usd 14,000/15,000 pd levels. A number of Indonesian and Australian trips into India were reported at the levels of usd 15,000 pd. South African trips into China with magnetite iron ore were reported at the level of usd 19,000 pd without any ballast bonus. Mediterranean trips into China via Murmansk were fixed around usd 24,000 pd. US Gulf trips into China were reported at the level of usd 19,900 pd plus ballast bonus at the usd 900K. South American trips into Continent were fixed at the level of usd 17,250 plus ballast bonus at the usd 225K. South American trips into China were reported at around usd 16,250 pd plus ballast bonus at the usd 625K. No period activity to report here.



Ultramax / Supramax

Indonesian and Australian trips into China at the level of usd 13,000/14,000 pd without any ballast bonus. West Coast Indian trips into Persian Gulf were reported at around usd 12,000 pd. West African trips China were fixed at the level of usd 17,000 pd. West African trips into Continent were reported at the level of usd 15,500 pd. Continental trips into Mediterranean with scrap were fixed at around usd 15,000 pd. No period activity to report here.



Handymax / Handysize

Black sea trips into Mediterranean were reported at the level of usd 13,000 pd. Continental trips into West Africa with urea were fixed at around usd 14,000 pd. US Gulf trips into West Africa were reported at the level of usd 13,000 pd. US Gulf trips into South America were fixed around usd 12,000 pd. South American trips into Continent were fixed at the level of usd 14,000 pd. Usd 11,500 pd on a large Handysize for 4/6 months employment basis delivery in the Atlantic.





REPORTED SALES

	Bulk Carriers									
Туре	Name	Dwt	YoB	Yard	SS	M/E	Gear	Price	Buyer	Comments
Mini Cape	Niki	101.648	2006	2 Mai, Romania	06/2020	B&W	-	\$ 11m	UAE	
Panamax	Real Happiness	76.602	2005	Imabari Marugame, Japan	08/2020	MAN- B&W	-	\$ 10,2m	Greek (Castor Maritime)	Internal deal
Ultramax	Shiny Halo	61.496	2011	Shin Kasado, Japan	01/2021	MAN- B&W	4x30,5T	\$ 16,7m	Greek	BWTS fitted
Supramax	Santa Helena	58.215	2012	Shin Kurushima Onishi, Japan	10/2020	MAN- B&W	4x30,5T	\$ 15,2m	Undisclosed	
Supramax	Suprastar	57.000	2011	Qingshan, China	01/2021	MAN- B&W	4x30T	\$ 10,4m	Chinese	
Supramax	Centenario Blu	55.594	2011	Mitsui Tamano, Japan	11/2020	MAN- B&W	4x30T	\$ 13,8m	Greek (New Vision)	
Supramax	Navios Hios	55.180	2003	Sanoyas, Japan	03/2023	B&W	4x35T	\$ 7,65m	Greek	
Supramax	Star Epsilon	52.402	2001	Tsuneishi, Japan	05/2022	B&W	4x30T	\$ 6,4m	Middle Eastern	
Handymax	Baolong	46.658	1998	Mitsui Tamano, Japan	01/2023	B&W	4x30T	\$ 4,3m	Undisclosed	
Handysize	He De	32.993	2009	Zhejiang Tenglong, China	12/2019	MAN- B&W	4x30T	\$ 9,5m	Undisclosed	
Handysize	Thurgau	32.790	2011	Universe, China	09/2021	MAN- B&W	4x30,5T	\$ 6,7m	Greek	
Handysize	Fortune Bay	28.671	2006	Shin Kochi, Japan	02/2021	Mitsubishi	4x30,5T	\$ 6,6m	Undisclosed	
Handysize	Danship Bulker	28.291	2009	I-S, Japan	02/2024	MAN- B&W	4x30,5T	\$ 7,8m	Undisclosed	SS/DD passed 03/2019, BWTS fitted
Handysize	Panforce	28.200	2004	Imabari, Japan	02/2024	B&W	4x30T	\$ 5,9m	Chinese	
Handysize	Но Вао	23.649	2001	Shin Kochi, Japan	02/2023	Mitsubishi	4x30,5T	\$ 4,2m	Chinese	
General Cargo	Ocean Friend	13.030	2006	Kegoya, Japan	07/2021	MAN- B&W	2x30T Cranes, 1x30T Derricks	\$ 4,4m	Malaysian	



REPORTED SALES

				Tan	kers				
Туре	Name	Dwt	YoB	Yard	SS	M/E	Price	Buyer	Comments
VLCC	Energy R	319.012	2003	Hyundai Samho, Korea	02/2023	MAN-B&W	Low \$ 30's	Greek (NGM)	
VLCC	Power D	319.012	2003	Hyundai Samho, Korea	01/2023	B&W	Low \$ 30's	,	
Suezmax	Four Smile	160.573	2001	Samsung, Korea	05/2021	B&W	\$ 17m	Middle Eastern	DD passed 07/2019
Suezmax	Hyundai Samho 8045	157.877	2020	Hyundai Samho, Korea		MAN-B&W	\$ 64,5m	Greek (Okeanis	Dalu Can 2020
Suezmax	Hyundai Samho 8046	157.877	2020	Hyundai Samho, Korea		MAN-B&W	\$ 64,5m	Eco Tankers)	Dely Sep 2020
LR2	Red Majestic	105.578	2000	Sumitomo, Japan	06/2020	Sulzer	\$ 10,6m	Undisclosed	
Panamax	Pelagos	76.020	1999	Halla, Korea	10/2019	B&W	Undisclosed	Undisclosed	
MR	Regent	51.319	2004	Stx, Korea	05/2024	MAN-B&W	\$ 22m enbloc	Greek (MTM Management)	SS/DD freshly passed, BWTS fitted
MR	Lincoln	51.319	2004	Stx, Korea	11/2019	MAN-B&W	CHBIOC		SS/DD 11/2019
MR	Butterfly	47.326	2005	Onomichi, Japan	07/2020	MAN-B&W	\$ 11,2m	Greek	
MR	Port Union	46.256	2003	Stx, Korea	01/2023	MAN-B&W			
MR	Port Said	46.211	2003	Stx, Korea	03/2023	MAN-B&W	\$ 30m	Undisclosed	Bank sale
MR	Port Stanley	46.157	2003	Stx, Korea	02/2023	MAN-B&W	enbloc	Ondisclosed	Bullik Suic
MR	Port Moody	46.136	2002	Stx, Korea	10/2022	B&W			
MR	Reliance II	46.108	2006	Stx, Korea	05/2021	MAN-B&W	\$ 14m	Undisclosed	
MR	Advance II	46.101	2006	Stx, Korea	06/2021	MAN-B&W	\$ 14m	Ondisclosed	
MR	Baltic Chief I	37.418	2000	Hyundai Mipo, Korea	06/2020	B&W	\$ 5,5m	Crook	
MR	Baltic Captain I	37.339	2000	Hyundai Mipo, Korea	03/2020	B&W	\$ 5,5m	Greek	
MR	Maersk Edgar	37.188	2004	Jinling, China	08/2024	MAN-B&W	\$ 9,3m	Undisclosed	SS/DD freshly passed
MR	Megacore Honami	36.955	2010	Hyundai Mipo, Korea	02/2020	MAN-B&W	\$ 10,5m	Greek	Auction Sale
MR	Aston I	36.032	2001	Daedong, Korea	03/2021	B&W	\$ 7,5m	Middle Eastern	



REPORTED SALES

	Tankers (continued)									
Туре	Name	Dwt	YoB	Yard	SS	M/E	Price	Buyer	Comments	
MR	Rita Maersk	35.199	2004	Guangzhou, China	11/2019	B&W	\$ 8m	Indian (Seven Islands)	SS/DD 11/2019	
Gas	Nantong CIMC Sinopacific S1030	24.000	2019	Nantong Sinopacific, China		MAN-B&W	\$ 45m	German (Hartmann)	LPG	
Chemical/Oil Products	Kappa Sea	6.308	2012	Chongqing Dongfeng, China	06/2022	MaK	\$ 5,2m			
Chemical/Oil Products	Armonia	6.295	2012	Chongqing Dongfeng, China	06/2022	MaK	\$ 5,2m	Chinese		
Chemical/Oil Products	Amazona	6.284	2012	Chongqing Dongfeng, China	06/2022	MaK	\$ 5,2m			
Gas	Gaz Century	5.782	2001	Higaki, Japan	10/2021	B&W	\$ 6,1m	Thai		
Oil Products	Vemaoil XXV	5.196	1993	Kurinoura, Japan	07/2024	Akasaka	\$ 1,9m	Undisclosed	SS/DD freshly passed	

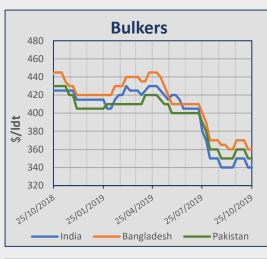


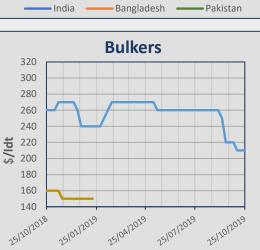
DEMOLITION

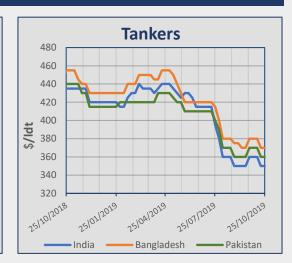
Week 43 (18th Oct to 25th Oct 2019)

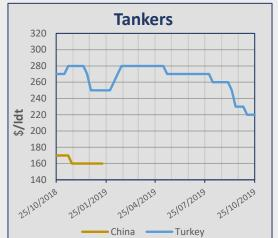
Indicative Demolition Prices

	Country	Price \$/ldt
Bulkers	India	340
	Bangladesh	360
	Pakistan	350
a	China	-
	Turkey	210
	India	350
လ	Bangladesh	370
Tankers	Pakistan	360
F	China	-
	Turkey	220









	Demolition Sales							
Туре	Vessel	Dwt	YoB	Ldt	Price \$/ldt	Country	Comments	
Offshore	Nan Hai Fa Xian	254.642	1976	36.190	325	Bangladesh	"As Is" Singapore, Gas free	
Tanker	Navarino	147.048	1994	22.520	408	Undisclosed	"As Is" Fujairah, Gas free	
Tanker	Pedreiras	55.067	1993	14.409	302	India	"As Is" Brazil	
Tanker	Pirai	66.672	1990	13.828	287	India	"As Is" Brazil	
Tanker	Pirajui	66.721	1990	13.779	282	India	"As Is" Brazil	
Tanker	Aurora	24.668	2000	10.133	440	India	"As Is" Sikka, incl. 486T StSt	
Bulker	Herald	26.666	1986	6.200	362	Bangladesh		
Bulker	Adventurer K	28.024	1989	6.000	370	Bangladesh		
Tanker	Tigr-1	4.999	1984	4.401	370	Bangladesh		
Reefer	Ostrov Beringa	6.373	1986	3.699	342	Bangladesh		



NEWBUILDING

	Bulk Carriers								
Units	Size	Yard	Delivery	Price	Owner	Comments			
2+2+2	12.500 dwt	Mawei, China	2022	Undisclosed	Dutch (BigLift Shipping)	MPP			
6	8.000 dwt	Wuhu, China	2021/2022	Undisclosed	Indian (JSW Group)	DP2, 2 x 500T Cranes			

	Tankers								
Units	Size	Yard	Delivery	Price	Owner	Comments			
1	300.000 dwt	Hyundai Samho, Korea	2021	\$ 94m	Japanese (Kyoei Tanker)	Scrubber fitted			
3	9.000 dwt	Ningbo Zhenhe, China	2020	\$ 16,3m	Malaysian (E.A. Technique)	5 years T/C included			

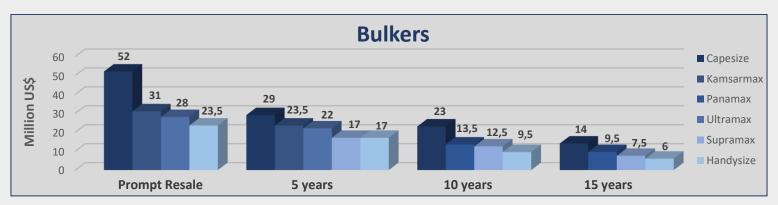
	Containers							
Units	Units Size Yard Delivery Price Owner Comments							
5	23.000 teu	DMSE, Korea	2020/2021	\$ 152,4m	Italian (MSC)	Scrubber fitted, options declared		

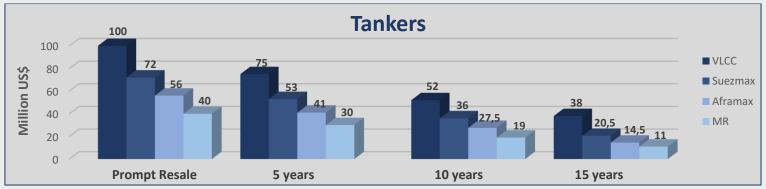


INDICATIVE PRICES

Bulkers							
Size	Age	Week 43	Week 42	± %			
Capesize 180k	Resale	52	52	0,00%			
Capesize 180k	5 years	29	29	0,00%			
Capesize 180k	10 years	23	23	0,00%			
Capesize 170k	15 years	14	14	0,00%			
Kamsarmax 82k	Resale	31	31	0,00%			
Kamsarmax 82k	5 years	23,5	23,5	0,00%			
Panamax 76k	10 years	13,5	13,5	0,00%			
Panamax 74k	15 years	9,5	9,5	0,00%			
Ultramax 63k	Resale	28	28	0,00%			
Ultramax 61k	5 years	22	22	0,00%			
Supramax 58k	5 years	17	17	0,00%			
Supramax 56k	10 years	12,5	12,5	0,00%			
Supramax 52k	15 years	7,5	7,5	0,00%			
Handysize 38k	Resale	23,5	23,5	0,00%			
Handysize 37k	5 years	17	17	0,00%			
Handysize 32k	10 years	9,5	9,5	0,00%			
Handysize 28k	15 years	6	6	0,00%			

Tankers					
Size		Age	Week 43	Week 42	± %
VLCC	310k	Resale	100	98	2,04%
VLCC	310k	5 years	75	72,5	3,45%
VLCC	300k	10 years	52	47	10,64%
VLCC	300k	15 years	38	33,5	13,43%
Suezmax	160k	Resale	72	69	4,35%
Suezmax	160k	5 years	53	51	3,92%
Suezmax	150k	10 years	36	35	2,86%
Suezmax	150k	15 years	20,5	19,5	5,13%
Aframax	110k	Resale	56	54	3,70%
Aframax	110k	5 years	41	38	7,89%
Aframax	105k	10 years	27,5	24,5	12,24%
Aframax	105k	15 years	14,5	12,5	16,00%
MR	52k	Resale	40	39	2,56%
MR	51k	5 years	30	29	3,45%
MR	47k	10 years	19	18	5,56%
MR	45k	15 years	11	10	10,00%





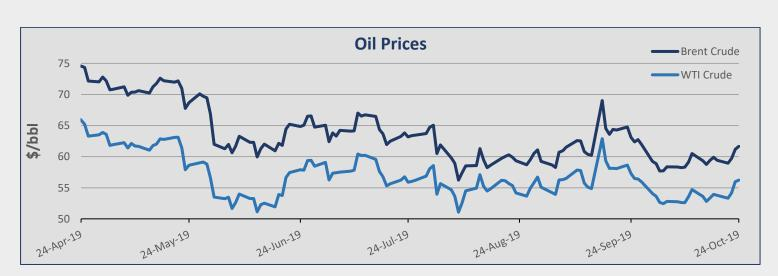


KEY INDICATORS

Currencies				
Currency	24-Oct	17-Oct	± (%)	
EUR / USD	1,1104	1,1125	-0,19%	
USD / JPY	108,61	108,66	-0,05%	
USD / KRW	1.173,10	1.186,93	-1,17%	
NOK / USD	0,1094	0,1089	0,46%	



Commodities			
Commodity	24-Oct	17-Oct	± (%)
Brent Crude (BZ)	61,67	59,91	2,94%
WTI Crude Oil (WTI)	56,23	53,93	4,26%
Natural Gas (NG)	2,32	2,32	0,00%
Gold (GC)	1.504,70	1.498,30	0,43%
Copper (HG)	266,80	259,75	2,71%
Wheat (W)	516,00	525,50	-1,81%





SHIPPING INDICATIVE SHARE VALUE

Stock Prices – Shipping Companies				
Company	Stock Exchange	24-Oct	17-Oct	± (%)
Diana Shipping Inc (DSX)	NYSE	3,95	3,59	10,03%
Euroseas Ltd (ESEA)	NASDAQ	0,69	0,75	-8,00%
Eagle Bulk Shipping Inc (EGLE)	NASDAQ	4,48	4,49	-0,22%
Navios Maritime Holdings Inc (NM)	NYSE	5,74	5,70	0,70%
Navios Maritime Partners LP (NMM)	NYSE	19,75	20,98	-5,86%
Star Bulk Carriers Corp (SBLK)	NASDAQ	11,33	11,06	2,44%
Seanergy Maritime Holdings Corp (SHIP) NASDAQ 0,61 0,64		-4,69%		
Safe Bulkers Inc (SB)	NYSE	1,95	1,85	5,41%
Golden Ocean Group Ltd (GOGL)	NASDAQ	6,33	6,04	4,80%

Stock Prices - Wet				
Company	Stock Exchange	24-Oct	17-Oct	± (%)
Capital Product Partners LP (CPLP)	NASDAQ	11,89	11,79	0,85%
TOP Ships Inc (TOPS)	NASDAQ	3,08	4,59	-32,90%
Tsakos Energy Navigation Ltd (TNP)	NYSE	3,79	3,85	-1,56%

Stock Prices - Other				
Company	Stock Exchange	24-Oct	17-Oct	± (%)
Danaos Corp (DAC)	NYSE	12,11	12,40	-2,34%
StealthGas Inc (GASS)	NASDAQ	3,48	3,47	0,29%
Rio Tinto PLC (RIO)	NYSE	52,02	50,77	2,46%
Vale SA (VALE)	NYSE	11,51	11,17	3,04%
Archer-Daniels-Midland Co (ADM)	NYSE	40,54	39,85	1,73%
BHP Group Ltd (BHP)	NYSE	48,87	47,67	2,52%



CONTACT DETAILS

Week 43 (18th Oct to 25th Oct 2019)

ADVANCED SHIPPING & TRADING S.A.

Vouliagmenis Avenue 168, 1st Floor,

Glyfada 16674, Greece

Tel: +30 210 30 03 000

Fax: +30 210 30 01 305

Sale & Purchase Department:

Capt. Fountoglou Michalis	Mob: +30 6947 70 07 18
Thermos Stavros	Mob: +30 6944 24 20 20
Harrington James	Mob: +44 7768 10 45 33
Papoutsis George	Mob: +30 6951 00 51 65
Balpakakis Manolis	Mob: +30 6955 47 77 72
Chrousalas Thanasis	Mob: +30 6955 47 77 73
Landrakis Stelios	Mob: +30 6955 47 77 74
Bilias Tasos	Mob: +30 6955 47 77 71
Kontaratos Alkis	Mob: +30 6949 19 11 79
Markoutsa Kanella	Mob: +30 6959 99 85 10
Roussos Pantelis	Mob: +30 6955 19 57 42
Mylona Irini	Mob: +30 6951 97 60 02
Grigoriou Nikos	Mob: +30 6948 03 69 79

Operations Department:

Katsouli Fotini Mob: +30 6955 47 77 75

Chief Executive Consultant:

Capt. Galonis Dimitrios Mob: +30 6945 55 36 81

E-mail: snp@advanced-ship.gr

E-mail: chartering@advanced-ship.gr

E-mail: finance@advanced-ship.gr

E-mail: research@advanced-ship.gr

Dry Cargo Chartering Department:

Pittas Iordanis	Mob: +30 6944 05 27 46
Benetos Kostas	Mob: +30 6943 29 32 13
Filippis Dimitris	Mob: +30 6977 98 47 32
Dienis Aggelos	Mob: +30 6945 64 97 73
Petrou Viky	Mob: +30 6983 32 55 69
Drakas Steve	Mob: +30 6944 32 60 21
Ploumpis Stefanos	Mob: +30 6951 00 24 36

Research Department:

Avdikos Alexandros	Mob: +30 6979 49 91 78
Liadi Ioanna	Mob: +30 6946 75 59 10
Liadi Artemis	Mob: +30 6956 58 41 49

Accounting Department:

Stergiou Kostas Mob: +30 6942 09 73 10

Administration Department:

Chronopoulou Fenia Mob: +30 6932 34 94 50

"THINK BIG"

Legal Disclaimer

The information contained herein has been obtained by various sources. Although every effort has been made to ensure that this information is accurate, complete and up-to-date, *Advanced Shipping & Trading S.A.* does not accept any responsibility whatsoever for any loss or damage occasioned or claimed, upon reliance on the information, opinions and analysis contained in this report.

Research compiled by: *Advanced Shipping & Trading S.A. Market Research* on behalf of the Sale & Purchase, Dry Cargo Chartering and Tanker Chartering Departments. For any questions, please contact: research@advanced-ship.gr