

GLENPOINTE CENTRE WEST, FIRST FLOOR, 500 FRANK W. BURR BOULEVARD TEANECK, NJ 07666 (201) 907-0009

May 17th 2019 / Week 20

## THE VIEW FROM THE BRIDGE

Full report can be viewed on the Market Reports tab at the following link: www.compassmar.com

For the past year or so we have seen Torm, Concordia Maritime, Ardmore Shipping, d'Amico International Shipping and Scorpio Tankers raise cash/increase liquidity via sale/bareboat charterback deals in the MR product tankers arena.

Three more MR Owners announced this week that they have concluded package sale/bareboat charterback deals. Maersk Product Tankers of Denmark sold 4 x 2015-2016 built Eco MR tankers to Industrial and Commercial Bank of China (ICBC) basis delivery within 2019 with 10-year bareboat back charters that include continuous purchase options.

Navios Maritime Acquisition (Frangos group) sold 5 product tankers to AVIC International Leasing for \$103.5 mill. The package included 3 x 50,000 DWT vessels built 2013 plus 2 x 75,000 DWT LR 1's built 2011-2012 which will be bareboat chartered back for 7 years with a purchase obligation at the end of the charter.

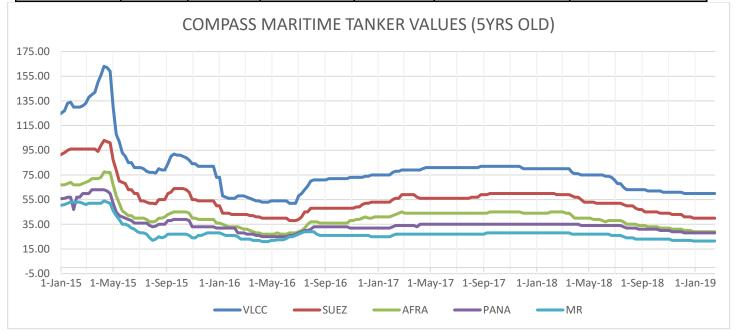
Team Tankers International (listed in Oslo) reported that they sold the M/T "TEAM TAPATIO" (46,764 DWT/Built 2003 Croatia) for \$12.5 mill. basis 3 years T/C back, reportedly at region \$13,900/day.

Have a good weekend!

# COMPASS MARITIME WEEKLY REPORT

TANKERS								
		TANKI	ER SALES RI	EPORTED T	HIS WEEK			
<u>Vessel Name</u>	<u>DWT</u>	<u>Year</u>	<u>Built</u>	<b>Engine</b>	Additional Info	<u>Price</u> (\$ Mill.)	<u>Buyer</u>	
SEAHERITAGE	109,229	2005	Hudong- Zhonghi	Man B&W	Coiled; 18.126 ldt	\$14.0	UK	

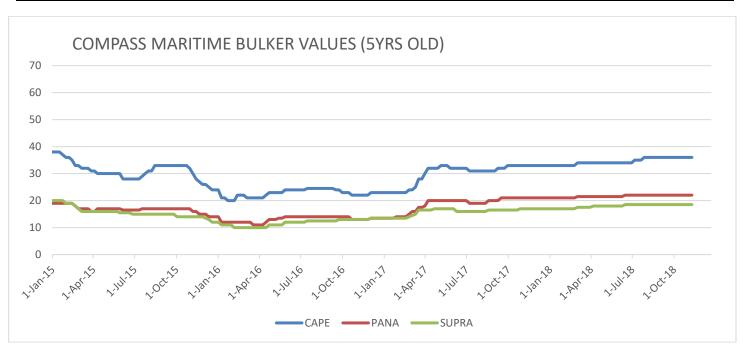
	COMPASS MARITIME TANKER VALUES									
ASSET CLASS	NB CON	NTRACT	NB PROMPT DELIVERY	5 YEAR	10 YEAR	20 YEAR				
TANKERS	SIZE (DWT)		(All Numbers in US \$ Millions)							
VLCC	300,000	91	93	67	45	18				
SUEZMAX	160,000	61	64	48	34	9				
AFRAMAX	115,000	51	48	33	22	7				
PANAMAX - LR1	70,000	43	43	30	18	5				
MR TANKER	51,000	37	37	28	17	4				



# COMPASS MARITIME WEEKLY REPORT

BULK CARRIERS									
	BULK CARRIERS SALES REPORTED THIS WEEK								
<u>Vessel Name</u>	<u>DWT</u>	Year	<u>Built</u>	<b>Engine</b>	<u>H/H</u>	<u>GEAR</u>	Additional Info	Price (\$ Mill.)	<u>Buyer</u>
MARITIME POWER	176,346	2005	Universal	B&W	9/9		21.392	\$12.9	Undisclosed
SHIN SAPPORO MARU	91,439	2002	Oshima	Mitsubishi	5/5		12.699 ldt	\$8.75	China
AN HO	77,834	2004	China Shipbuilding	Man B&W	7/7		10.529 ldt	\$6.5	Undisclosed
RODON AMARANDON	74,090	2001	Namura Imari	B&W	7/7		10.271 ldt	\$6.5	China
DELFA	53,622	2005	Yangzhou	B&W	5/5	4x35tc	10.086 ldt	\$7.6	Vietnam
NITON COBALT	52,471	2004	Tsuneishi	B&W	5/5	4x30tc	8.301 ldt	\$7.8	Undisclosed
HENG CHANG	42,717	1997	IHI – Tokyo	Sulzer	5/5	4x30tc	7.586 ldt	\$4.3	Vietnam

COMPASS MARITIME BULK CARRIER VALUES								
ASSET CL	ASS	NB CONTRACT    NB PROMPT   5   10   20 YEAR     DELIVERY   DELIVERY   20 YEAR						
BULK	SIZE (DWT)	(All Numbers in US \$ Millions)						
CAPE	180,000	50	51	36	23	9		
KAMSARMAX	82,000	29	30	22	14	6		
SUPRAMAX	56,000	26	27	17	13	4		





## **NEWBUILDINGS**

#### NEWBUILDING ACTIVITY REPORTED THIS WEEK

	<u>No.</u>	<u>Size</u>	<u>Type</u>	<u>Yard</u>	<u>Delivery</u>	Price (mill)	Comments	<u>Owners</u>
--	------------	-------------	-------------	-------------	-----------------	--------------	----------	---------------

NEWBUILDING STATISTICS - TANKERS								
ASSET CLASS	2019	2020	2021	TOTAL				
VLCC (200k+ dwt)	45	41	11	97				
SUEZMAX (120k-199k dwt)	15	30	4	49				
AFRAMAX (80k-119k dwt)	35	23	16	74				
PANAMAX (60k-79k dwt)	12	16	8	36				
HANDY TANKER	160	101	15	276				

NEWBUILDING STATISTICS - BULKERS								
ASSET CLASS	2019	2020	2021	TOTAL				
CAPESIZE (100k+ dwt)	72	107	33	212				
PAN/KAM (65k-99k dwt)	117	125	40	282				
SUPRAMAX (60k-64k dwt)	106	108	32	246				
HANDYSIZE (10k – 39k dwt)	83	60	9	152				

# CHARTERING MARKET SNAPSHOT

#### **TANKERS**

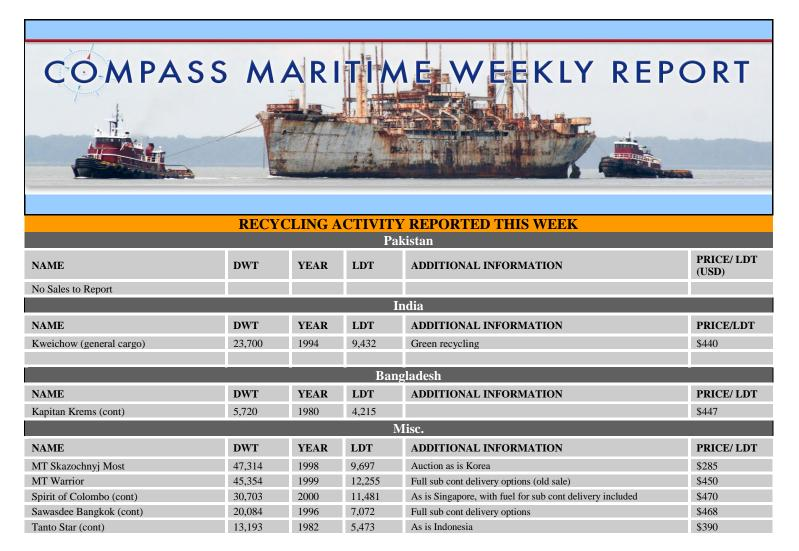
BALTIC EXCHANGE TANKER FREIGHT INDICES								
	CURRENT WEEK	LAST WEEK	LAST YEAR					
BDTI	678	697	714					
BCTI	512	516	525					

TANKER 12 MONTHS T/C RATES							
	DWT	LAST WEEK					
VLCC	300,000	32,000	32,000				
Suezmax	150,000	21,500	24,000				
Aframax	110,000	20,000	20,500				
LR1	80,000	15,000	14,500				
MR	47,000	13,500	13,000				

#### **BULKERS**

BALTIC EXCHANGE BULKER FREIGHT INDICES								
	CHIPPENE							
	CURRENT WEEK	LAST WEEK	LAST YEAR					
BDI	1040	1013	1273					
BCI	1463	1371	2053					
BPI	1255	1198	1241					
BSI	780	779	1069					

BULKER 12 MONTHS T/C RATES							
DWT CURRENT WEEK LAST WEEK							
CAPE	180,000	15,500	15,500				
PANAMAX	75,000	10,500	10,500				
SUPRAMAX	52,000	10,500	10,500				



RECYCLING STATISTICS										
ASSET CLASS	THIS DATE 2019	THIS DATE 2018	2018 TOTAL	2017 TOTAL						
ULCC/VLCC	5	23	35	15						
SUEZMAX	4	7	27	18						
AFRAMAX	2	22	52	35						
PANAMAX TANKER	0	7	12	11						
CAPE/COMBO (80K DWT +)	21	7	19	38						
PANAMAX BULKER	3	2	2	55						
POST PANAMAX BULKER	0	0	0	4						

ESTIMATED RECYCLING PRICES (US \$ / LDT)							
LOCATION	TANKERS 15-20,000 LDT	TANKERS 6-10,000 LDT	BULK CARRIERS				
CHINA	N/A	N/A	N/A				
SUB-CONTINENT	\$445	\$442	\$439				



# **MISCELLANEOUS VESSELS**

CONTAINERSHIPS SALES REPORTED THIS WEEK									
<u>Vessel Name</u>	<u>DWT</u>	<u>Year</u>	<u>Built</u>	<u>TEU</u>	<b>Engine</b>	<u>GEAR</u>	Additional Info	Price (\$ Mill)	<u>Buyer</u>
E.R. MONTECITO / E.R. SANTA BARBARA	93,643	2004	Hyundai	7.850	Sulzer		29.200 ldt	\$15.5 ea	Greek
PUCCINI	34,418	2003	Daewoo	2.500	Sulzer	3x45cr	11.838 ldt	\$7.1	Dubai

TWEENDECKERS/ MPC/ Ro-Ro/ MISCELLANEOUS VESSELS										
<u>Vessel Name</u>	<u>DWT</u>	<u>Year</u>	<u>Built</u>	<u>TEU</u>	Engine	<u>H/H</u>	<u>GEAR</u>	Additional Info	Price (\$ Mill)	<u>Buyer</u>

# **BUNKER PRICES**

BUNKER PRICES (US\$/ton)	ROTTERDAM	FUJAIRAH	SINGAPORE
380CST	405.00	422.00	422.00
180CST	440.50	455.50	454.50
MGO	618.50	726.50	635.00

# **Compass Maritime Services, LLC is Member of:**

The Association of Ship Brokers & Agents (USA) Inc. (ASBA),

The Baltic Exchange





Panel Member of

The Baltic Exchange Sale & Purchase Assessment (BSPA Index) The Baltic Exchange Demolition Assessment (BDA Index)

The information contained in this report has been obtained from various market sources. COMPASS MARITIME believes such information to be factual and reliable without making guarantees regarding its accuracy or completeness. COMPASS MARITIME will not be held responsible for any action or failure to take action upon reliance on information contained herein. This report, whether partially or in its entirety, cannot be reproduced by any means without the prior written authorization of COMPASS MARITIME. Compass Maritime adheres to all GDPR privacy requirements.