COMPASS MARITIME WEEKLY REPORT



GLENPOINTE CENTRE WEST, FIRST FLOOR, 500 FRANK W. BURR BOULEVARD TEANECK, NJ 07666 (201) 907-0009

April 18th 2019 / Week 16

THE VIEW FROM THE BRIDGE

Full report can be viewed on the Market Reports tab at the following link: <u>www.compassmar.com</u>

The Dry Bulk indices moved up slightly this week, giving some optimism to the bulk carrier S&P market. The March 29th historic low of the BCI at 150 has recovered and steadily moved upward, closing this week at 490 for a nice 300+% increase, unfortunately 12 months T/C rates have not appreciated significantly and are hovering at \$14,000/day levels.

However, Cape bulkers continue to be scrapped and we now have 18 Capes recycled so far in 2019 compared to 6 during the same period in 2018 (compared with a total of 19 Capes recycled in 2018 vs. 38 in 2017).

This week saw the first 2019 second hand sale of a Cape bulker, ending a drought since mid-December. In fact it has been reported that as many as three may have been sold by Shinyo International (Fred Cheng Group). The M/V "SHINYO CHALLENGER" (184,900 DWT/Built 2002 Mitsui) sold for region \$12 mill. and the slightly smaller M/V "SHINYO ENDEAVOUR" (170,578 DWT/Built 2002 Sasebo) sold for region \$10.9 mill. It has also been reported that their M/V "SHINYO ALLIANCE" (176,269 DWT/Built 2005 Universal Japan) may also be under negotiation in the \$13+ mill. price range. These prices are slightly above recycling prices and compare with the end November sale of the M/V "SOUTHERN EXPLORER" (177,493 DWT/Built 2002 at Mitsui) at \$13.5 mill.

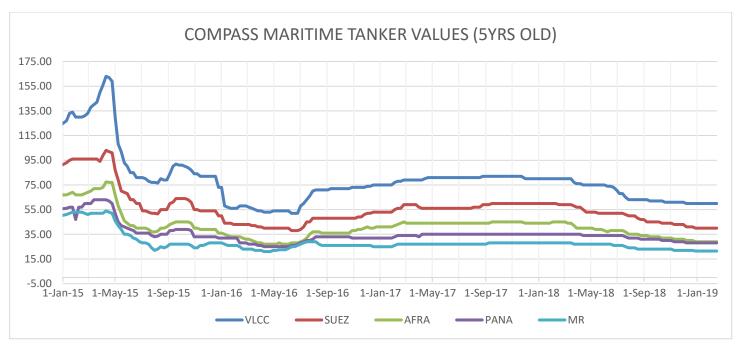
We wish our readers a very Happy Easter Holiday – Our office will be closed on Friday & Monday for the Easter holidays, but our brokers are available via email and cell phones – see <u>www.compassmar.com</u> for info.

Have a good weekend!

COMPASS MARITIME WEEKLY REPORT

TANKERS								
	TANKER SALES REPORTED THIS WEEK							
Vessel NameDWTYearBuiltEngineAdditional InfoPrice (\$ Mill.)Buyer								
NERISSA	299,235	2006	Nantong	Man B&W	45.065 ldt	\$29.0	Greek	
MARAN CAPELLA	159,713	1998	Daewoo Heavy	B&W	Coiled; 22.400 ldt	\$11.5	Storage Project	
ANICHKOV BRIDGE / OKHTA BRIDGE	47,842	2003/ 2004	Hyundai Mipo	Man B&W/ B&W	IMO III; Ice 1A; ss/dd passed; 9.686 ldt	\$10.0/\$11.0	Taiwan	

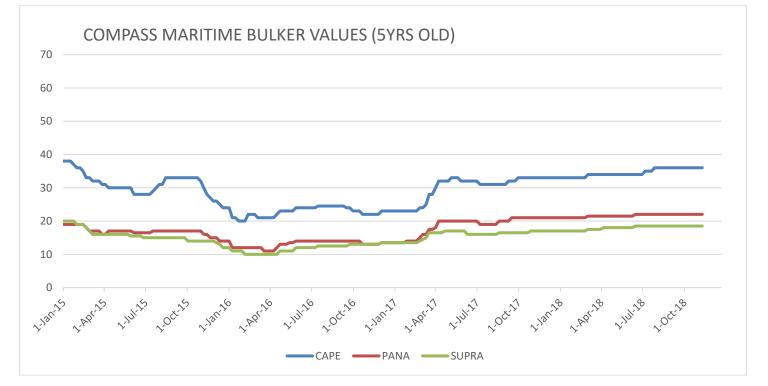
COMPASS MARITIME TANKER VALUES							
ASSET CLASS	NB CONTRACT		NB PROMPT DELIVERY	5 YEAR	10 YEAR	20 YEAR	
TANKERS	SIZE (DWT)		(All Numbers in US \$ Millions)				
VLCC	300,000	91	93	67	45	18	
SUEZMAX	160,000	61	64	48	34	9	
AFRAMAX	115,000	51	48	33	22	7	
PANAMAX - LR1	70,000	43	43	30	18	5	
MR TANKER	51,000	37	37	28	17	4	



COMPASS MARITIME WEEKLY REPORT

BULK CARRIERS									
	BULK CARRIERS SALES REPORTED THIS WEEK								
Vessel NameDWTYearBuiltEngineH/HGEARAdditionalPrice (\$ Mill.)Buyer									
SHINYO CHALLENGER	184,887	2002	Mitsui Chiba	B&W	9/9			\$12.0	China
SHINYO ENDEAVOR	170,578	2002	Sasebo	B&W	9/9		24.413 ldt	\$10.9	China
ALAM PINTAR	87,052	2005	IHI Marine	Sulzer	7/7		36.5 beam; 13.118 ldt	\$9.1	China
NAUTICAL AMETHYST	56,889	2011	Jiangsu	Man B&W	5/5	4x30tc		\$10.5	Undisclosed
NAVIOS MERCATOR	53,553	2002	Iwagi	Man B&W	5/5	4x30.5tc	8.399 ldt	\$7.0	China
FERMITA	52,380	2001	Tsuneishi	B&W	5/5	4x30tc	8.392 ldt	\$6.6	Undisclosed
V GREEN HERON	51,557	2002	STX	B&W	5/5	4x30tc	9.560	\$6.2	Undisclosed

COMPASS MARITIME BULK CARRIER VALUES							
ASSET CLASS		NB CONTRACT	NB PROMPT DELIVERY	5 10 YEAR YEAR		20 YEAR	
BULK	SIZE (DWT)	(All Numbers in US \$ Millions)					
CAPE	180,000	50	51	36	23	9	
KAMSARMAX	82,000	29	30	22	14	6	
SUPRAMAX	56,000	26	27	17	13	4	





NEWBUILDINGS

NEWBUILDING ACTIVITY REPORTED THIS WEEK							
<u>No.</u>	Size	<u>Type</u>	<u>Yard</u>	<u>Delivery</u>	Price (mill)	<u>Comments</u>	<u>Owners</u>

NEWBUILDING STATISTICS - TANKERS							
ASSET CLASS	2019	2020	2021	TOTAL			
VLCC (200k+ dwt)	45	41	11	97			
SUEZMAX (120k-199k dwt)	15	30	4	49			
AFRAMAX (80k-119k dwt)	35	23	16	74			
PANAMAX (60k-79k dwt)	12	16	8	36			
HANDY TANKER (35k-50k dwt)	160	101	15	276			

NEWBUILDING STATISTICS - BULKERS

ASSET CLASS	2019	2020	2021	TOTAL
CAPESIZE (100k+ dwt)	72	107	33	212
PAN/KAM (65k-99k dwt)	117	125	40	282
SUPRAMAX (60k-64k dwt)	106	108	32	246
HANDYSIZE (10k – 39k dwt)	83	60	9	152

CHARTERING MARKET SNAPSHOT

TANKERS

BALTIC EXCHANGE TANKER FREIGHT INDICES						
	CURRENT WEEK	LAST WEEK	LAST YEAR			
BDTI	653	639	637			
BCTI	576	586	558			

TANKER 12 MONTHS T/C RATES						
	DWT	CURRENT WEEK	LAST WEEK			
VLCC	300,000	29,000	32,000			
Suezmax	150,000	21,000	24,000			
Aframax	110,000	18,000	20,500			
LR1	80,000	14,250	14,250			
MR	47,000	13,000	13,500			

BULKERS

BALTIC EXCHANGE BULKER FREIGHT INDICES							
	CURRENT						
	WEEK	LAST WEEK	LAST YEAR				
BDI	790	726	1281				
BCI	490	418	1915				
BPI	1162	1073	1289				
BSI	732	711	1025				

BULKER 12 MONTHS T/C RATES						
DWT CURRENT WEEK LAST WEEK						
CAPE	180,000	14,000	14,000			
PANAMAX	75,000	10,000	11,800			
SUPRAMAX	52,000	10,600	10,600			



RECYCLING ACTIVITY REPORTED THIS WEEK										
Pakistan										
NAME	DWT	YEAR	LDT	ADDITIONAL INFORMATION PRIC						
No Sales to Report										
	India									
NAME	DWT	YEAR	LDT	ADDITIONAL INFORMATION	PRICE/LDT					
Baltic Prince (reefer)	10,713	1990	6,245		\$430					
Akbar	8,677	1971	4,076	Cargo Passenger Vessel	\$382					
Barouda (LPG)	8,078	1983	3,422	As is Algeria	\$360					
	Bangladesh									
NAME	DWT	YEAR	LDT	ADDITIONAL INFORMATION	PRICE/ LDT					
MV Atlantic Trader	233,592	1993	36,037	Includes about 2,500 tons bunkers	\$476					
MV MArvellous	169,150	2000	22,518	As is Singapore, includes about 500 tons bunkers	\$462					
Spring Mas (cont)	24,341	1997	7,296		\$465					
Selat Mas (cont)	18,109	1995	5,719		\$462					
Misc.										
NAME	DWT	YEAR	LDT	ADDITIONAL INFORMATION	PRICE/ LDT					
No Sales to Report										

RECYCLING STATISTICS									
ASSET CLASS	THIS DATE 2019	THIS DATE 2018	2018 TOTAL	2017 TOTAL					
ULCC/VLCC	3	18	35	15					
SUEZMAX	2	5	27	18					
AFRAMAX	2	19	52	35					
PANAMAX TANKER	0	6	12	11					
CAPE/COMBO (80K DWT +)	18	6	19	38					
PANAMAX BULKER	2	2	2	55					
POST PANAMAX BULKER	0	0	0	4					

ESTIMATED RECYCLING PRICES (US \$ / LDT)								
LOCATION	TANKERS 15-20,000 LDT	TANKERS 6-10,000 LDT	BULK CARRIERS					
CHINA	N/A	N/A	N/A					
SUB-CONTINENT	\$457	\$452	\$452					



MISCELLANEOUS VESSELS

CONTAINERSHIPS SALES REPORTED THIS WEEK									
<u>Vessel Name</u>	<u>DWT</u>	<u>Year</u>	<u>Built</u>	<u>TEU</u>	Engine	<u>GEAR</u>	Additional Info	<u>Price</u> (\$ Mill)	<u>Buyer</u>
NYK AQUARIUS / NYK ATHENA	81,171	2003	IHI Marine	6.500	Sulzer			\$15.0 each	Greek

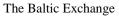
TWEENDECKERS/ MPC/ Ro-Ro/ MISCELLANEOUS VESSELS									
Vessel Name DWT Year Built TEU Engine H/H GEAR Additional Info Price (\$ Mill) Buyer									

BUNKER PRICES

BUNKER PRICES (US\$/ton)	ROTTERDAM	FUJAIRAH	SINGAPORE
380CST	422.00	427.00	428.00
180CST	466.50	458.00	467.00
MGO	605.00	734.00	629.00

Compass Maritime Services, LLC is Member of:

The Association of Ship Brokers & Agents (USA) Inc. (ASBA),





The Baltic Exchange

Panel Member of The Baltic Exchange Sale & Purchase Assessment (BSPA Index) The Baltic Exchange Demolition Assessment (BDA Index)

The information contained in this report has been obtained from various market sources. COMPASS MARITIME believes such information to be factual and reliable without making guarantees regarding its accuracy or completeness. COMPASS MARITIME will not be held responsible for any action or failure to take action upon reliance on information contained herein. This report, whether partially or in its entirety, cannot be reproduced by any means without the prior written authorization of COMPASS MARITIME. Compass Maritime adheres to all GDPR privacy requirements.